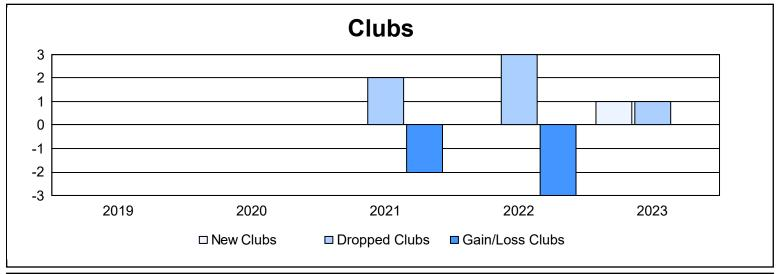
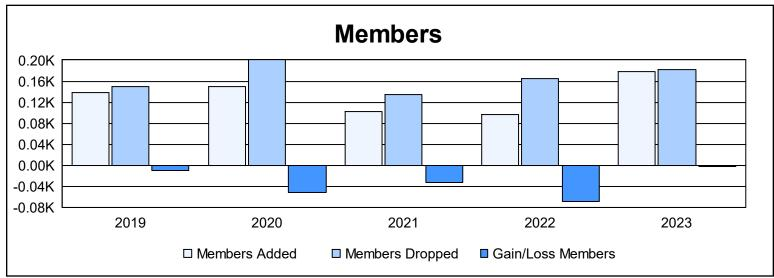
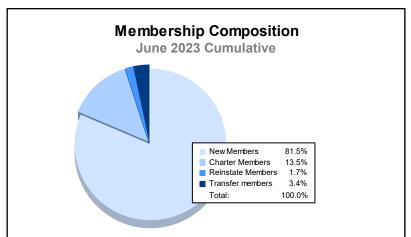
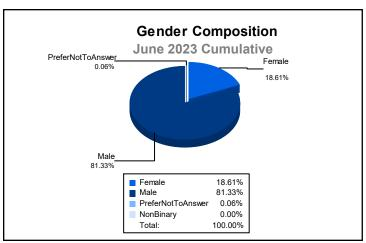
District 337 E As of June 2023 Cumulative

Year	New Clubs	Dropped Clubs	Gain/ Loss Clubs	New Members	Charter Members	Reinstate Members	Transfer Members	Total Member Added	Total Members Dropped	Gain/ Loss Members
2018-2019	0	0	0	129	0	3	7	139	149	-10
2019-2020	0	0	0	145	0	2	2	149	200	-51
2020-2021	0	2	-2	100	0	1	1	102	134	-32
2021-2022	0	3	-3	93	0	0	3	96	165	-69
2022-2023	1	1	0	145	24	3	6	178	181	-3
Average	0	1	-1	122	5	2	4	133	166	-33









MBR0065 Page 2 of 2 5/10/2024 0:27:43PM